
# **AUDIO / TELE-COM / PULSE TRANSFORMERS**



Additional information:

We reserve the right to make technical changes or modify the contents of this document without prior notice. SHARE Ltd. Does not accept any responsibility what so ever for potential errors or possible lack of information in this document. We can offer that even custom-made transformers will be

covered by approvals from UL, CSA, KEMA, etc., but we will be happy to assist you in implementing them.

New approvals may be required

Using the excellent high-u ferrite materials, cold rolled steel, permalloy lamination core, Nickole lamination core, We offer transformers excelling in transmission characteristics in wide bands and meeting customer requirements with fewer windings by earning the impedance.

### **APPLICATIONS:**

Cable TV, analogue&pulse modem, ISDN, ADSL, PABX system, Telecom equipment, Modem, Audio equipment.

### FEATURES:

- Small transmission losses and extremely small loss deviations
- Extremely small two-way impedance deviations
- Easy mountion on printed circuit boards.
- Meet UL1950,IEC950,EN60950

### **GENERAL CHARACTERISTIC:**

- Impedance range:1 $\Omega$ to 100K $\Omega$ +
- Woking Frequency:20Hz-20KHz +
- Insertion loss:down to 1dB

Available core size:

- EE/EWI-8 to EI-133
- EFD-12.5 to EFD-25
- RM-4 to RM14
- EP-7 to EP-20
- POT-6 to POT-30
- ED-8,ED-8LE,ED12.6,ED16,ED20,ED25 for Nickole lamination core







# SH-LP-5001 SERIES SURFACE MOUNT LINE MATCHING AUDIO TRANSFORMERS



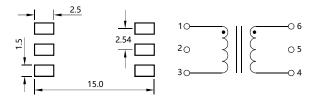


Additional information: We reserve the right to make technical changes or modify the contents of this document without prior notice. SHARE Ltd. Does not accept any

responsibility what so ever for potential errors or possible lack of information in

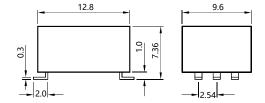
this document. We can offer that even custom-made transformers will be covered by approvals from UL, CSA, KEMA, etc., but we will be happy to assist you in implementing them. New approvals may be required.

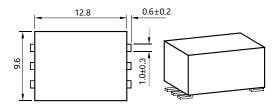
#### STANDARD SPECIFICATIONS:



Suggested PCB Layout

Schematic





**SHARE ELECTRONICS** 

ALL DIMENSIONS IN MM



Add: 4th Floor, Lie Sheng Building, Yu Yue Village , San Zao Town Zhuhai, Guangdong, China Tel: +86 756 7512727 Fax: +86 756 7512737 E-mail: share\_eu@secl.cc sales@secl.cc http://www.secl.cc

### FEATURES:

- Subminiature in FAT
- 7.36mm seated height
- Tested at 4600 Vrms, 1minute - Distortion of only 0.015%
- Vacuum encapsulated
- UL60950 certified
- RoHS compliant
- Tape and reel is standard
- Bulk packaging available for
- faller quantities
- Custom design available
- Tolerance: 5% is standard,
- Tighter tolerance available
- Modems(V32)
- Laptop Computer
- Telecommunications
- Instrumentation
- PCMCIA

Nominal Impedance:	600°C
Turns Ratio:	1:1
Insertion Loss:	2.0dB max. at 2kHz
Frequency Response:	±0.25dB max. 200-4kHz
Return Loss:	24dB min. 200-4kHz *
Balance:	80dB min.
Distortion:	-76dB max. @600Hz, -10dBm
Dielectric Strength:	4600 Vrms for 1 min.
Insulation Resistance:	100MΩ@500V
DC Resistance * *	
Primary:	115 Ω±15%
Secondary:	115 Ω±15%
Shunt Inductance:	3.8H min.
Shunt:	7500 Ω min.
Leakage Inductance:	6mH typ. @1kHz
Power Level:	10dBm
Operating Temperature:	-20°C-+85°C
Storage Temperature:	-40°C-+85°C
Terminal Plating Material:	AgSn

- \* For use with recommended circuit (BS6305 impedance Class A non-speech or Class B speech)

\* \* SH-LP-5001 is symetrical, meaning there is no real primary nor secondary winding.

68



# SH-LP-5002 SERIES SURFACE MOUNT LINE MATCHING AUDIO TRANSFORMERS

FEATURES:

- Subminiature in FAT - 7.36mm seated height - Tested at 4600 Vrms, 1minute - Distortion of only 0.015% - Vacuum encapsulated – RoHS compliant

- Tape and reel is standard - Bulk packaging available for

- Tolerance: 5% is standard, - Tighter tolerance available

- faller quantities - Custom design available

- Modems(V32)

– PCMCIA

- Laptop Computer

Nominal Impedance:

Frequency Response:

Dielectric Strength:

Turns Ratio:

Return Loss:

Balance:

Distortion:

Insertion Loss:

- Telecommunications - Instrumentation





Additional information: We reserve the right to make technical changes or modify the contents of this document without prior notice. SHARE Ltd. Does not accept any

responsibility what so ever for potential errors or possible lack of information in this document. We can offer that even custom-made

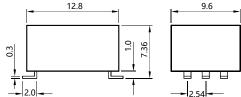
transformers will be covered by approvals from UL, CSA, KEMA, etc., but we will be

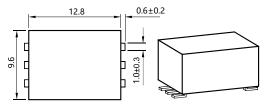
#### STANDARD SPECIFICATIONS:



Suggested PCB Layout

Schematic









happy to assist you in implementing them. New approvals may be required.

ALL DIMENSIONS IN MM

Insulation Resistance: DC Resistance \* \* Primary: Secondary: Shunt Inductance: Shunt: Leakage Inductance: Power Level: **Operating Temperature:** 

Storage Temperature:

Terminal Plating Material

600°C 1.1 2.0dB max. at 2kHz ±0.25dB max. 200-4kHz 24dB min. 200-4kHz \* 80dB min. -85dB max. @600Hz, -10dBm 4600 Vrms for 1 min. 100MΩ@500V

136 Ω±12%
136 Ω±12%
3.8H min.
7500 Ω min.
6-7mH typ. @1kHz
10dBm
-20°C-+85°C
-40°C-+85°C
AgSn

\* For use with recommended circuit

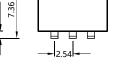
(BS6305 impedance Class A non-speech or Class B speech)

\* \* SH-LP-5002 is symetrical, meaning there is no real primary nor secondary winding.

69

3

2.5





# **SHAT 16XX SERIES** SURFACE MOUNT LINE MATCHING AUDIO TRANSFORMERS



# c(𝖳)us .♠¥., (D)(S) (€ 🙈 KEUR I TROHS REACH

- Additional information: We reserve the right to make technical changes or modify the contents of this document without prior notice. SHARE Ltd. Does not accept any

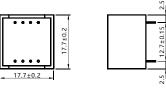
responsibility what so ever for potential errors or possible lack of information in

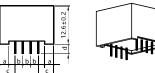
this document. We can offer that even custom-made transformers will be covered by approvals from UL, CSA, KEMA, etc., but we will be happy to assist you in implementing them. New approvals may be required.

#### STANDARD SPECIFICATIONS:

- FEATURES:
  - Fully encapsulated
- Low profile
- High dielectric strength
- Ten models available
- Ex stock
- Competitively priced - Lead free
- RoHS compliant
- Tape and reel is standard
- Bulk packaging available for - faller quantities
- Custom design available
- Tolerance: 5% is standard,
- Tighter tolerance available
- Line matching
- Modems
- Fax modems
- Laptop Computer
- Telecommunications
- Instrumentation - PCMCIA





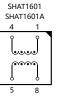


### Note:

The SHAT1600 Series Line Matching Transformers meet the return loss specifications of BS 6305. It is important, however, to use the circuit recommended by BS 6305 for return loss The SHAT1600 Series meet EN41003.

a=3.0 b=2.54 c = 5.04 $d = 3.2 \pm 0.8$ ALL DIMENSIONS IN mm

Parameters							Part	Number				
		Unit	SHAT1601	SHAT1602	SHAT1603	SHAT1604	SHAT1605	SHAT1601A	SHAT1602A	SHAT1603A	SHAT1604A	SHAT1605A
Ref. Temperat	ure Data	°C	25	25	25	25	25	25	25	25	25	25
Impedance	Primary	Ω	600	600	600	600 (150,150)	600 (150+150)	600	600	600	600 (150,150)	600 (150+150)
(min./at 1.0kHz)	Secondary	Ω	600	600 (150,150)	600 (150+150)	600 (150,150)	600 (150+150)	600	600 (150,150)	600 (150+150)	600 (150,150)	600 (150+150)
Inductance	Primary	н	2.8	2.8	2.8	2.8 (0.7,0.7)	2.8 (0.7+0.7)	2.8	2.8	2.8	2.8 (0.7,0.7)	2.8 (0.7+0.7)
(min./at 0.2 kHz)	Secondary	н	2.8	2.8 (0.7,0.7)	2.8 (0.7+0.7)	2.8 (0.7,0.7)	2.8 (0.7+0.7)	2.8	2.8 (0.7,0.7)	2.8 (0.7+0.7)	2.8 (0.7,0.7)	2.8 (0.7+0.7)
DC-Resistance	Primary	Ω	66	66	66	66 (33,33)	66 (33+33)	90	90	90	90 (45,45)	90 (45+45)
(Typical/±10%)	Secondary	Ω	66	66 (33,33)	66 (33+33)	66 (33,33)	66 (33+33)	90	90 (45,45)	90 (45+45)	90 (45,45)	90 (45+45)
Turns Ratio(	Turns Ratio(≤±2%)		1:1	1:1	1:1	1:1	1:1	1:1	1:1	1:1	1:1	1:1
Winding Confi	gurations	/	/	one winding centre tapped	one winding split	both windings centre tapped	both windings split	1	one winding centre tapped	one winding split	both windings centre tapped	both windings split
Insertion Loss (	at 2.0kHz)	dB			≤ 1.5					≤ 2.0		
Return Loss	fransformer (0.2-4.0kHz) n Networks	dB			≥10.0 ≥21.0					≥ 8.0 ≥20.0		
Shunt Loss (	Typical)	kΩ			9.0					9.0		
Frequency Response (	Typ./0.2-3.5kHz)	dB			-0.3					-0.5		
Wide Band Respon	se(0.2-10kHz)	dB			-2.5			-4.5				
Power Le	evel	dBm			-45.0~+3.0	)		-43.0~+3.0				
Longitudinal Balance(0.3-4.0kHz)		dB			-80.0			-70.0				
Distortion(0 dB/at 1.0kHz)		%			≤ 0.1			≤ 0.25				
Leakage Induction(Typical)		mH			14.0			14.0				
Dielectric Strength(P/S)		kVDC			6.5					6.5		
Temperature Range	Operation	°C			-10~+60					-10~+60		
Storage		°C			-20~+70					-20~+70		
Speci <sup>©</sup> cations Met			BS6310	D:Isolation	ionand flam s(1982/para	2.		CCITT:Rec.T/CD1-1 (Sept.1982)				



SHAT1603

SHAT1603A

8

one-winding

split

SHAT1605

SHAT1605A

5 6 7 8

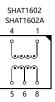
both-windings

split

1

4 32

5 67



3

AUDIO / TELE-COM

one-winding centre-tapped





both-windings centre-tapped

Due to the unique design and the most advanced manufacturing techniques the 2 coils are fully identical, meaning there is no real primary nor secondary winding. Depending on the application, the transformers can be used either way.

71



**SHARE ELECTRONICS** 

Add: 4th Floor, Lie Sheng Building, Yu Yue Village , San Zao Town Zhuhai, Guangdong, China Tol: +86 756 7512727 Fax: +86 756 7512737 E-mail: share\_eu@secl.cc sales@secl.cc http://www.secl.cc

# SHRM & POT SERIES TELECOM TRANSFORMERS



# c@us .9%. DS (6 🏔

3

**AUDIO / TELE-COM** 

KEUR () TROHS REACH

Additional information: We reserve the right to make technical changes or modify the contents of this document without prior notice. SHARE Ltd. Does not accept any responsibility what so ever for potential errors or possible lack of information in this document.

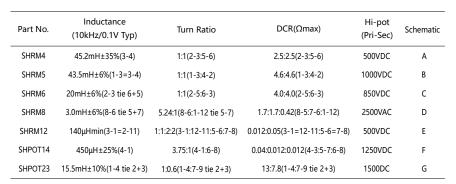
We can offer that even custom-made transformers will be covered by approvals from UL, CSA, KEMA, etc., but we will be happy to assist you in implementing them. New approvals may be required.

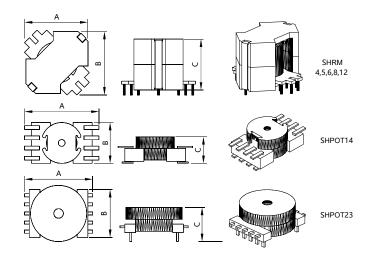
### STANDARD SPECIFICATIONS:

1

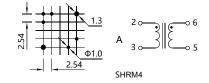
#### FEATURES:

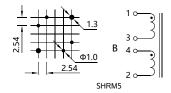
- High inductance.
- Low leakage inductance
- Low interwind capacitance
- Compact size and Surface-mounted
  Designed to meet UL, CSA, VDE, BABT
- safety standard
- Tape and reel is standard
- Bulk packaging available for all quantities
- Custom design available
- Tolerance: 5% is standard,
- Tighter tolerance available
- RM 4, 5, 6, 7, 8, 10, 12, 14 available
- POT 3.2, 4.5, 6, 7, 9, 11, 14, 18, & POT22, 26, 30, 36, 42, 48 available
- Modem
- Fax machine, Hub
- ISDN, ADSL, HDSL, PABX
- Other telecommunication facilities etc
- Switching power supplies
- AC-DC, DC-DC converters

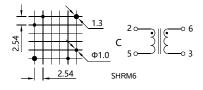


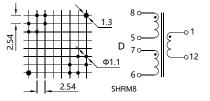


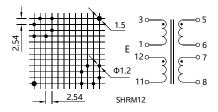
ALL DIMENSIONS IN MM

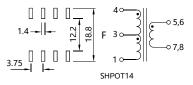


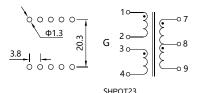












Part No.	SH-RM4	SH-RM5	SH-RM6	SH-RM8	SH-RM12	SH-POT14	SH-POT23
А	10.5max	13.5max	16.6max	22.0max	31.7max	21.0max	24.4max
В	10.5max	13.5max	16.6max	22.0max	31.7max	15.0max	23.5max
С	11.0max	11.5max	12.7max	17.5max	25.4max	9.0max	11.6max



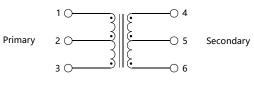


# **SHAT SERIES** ECONOMY AUDIO DRY (NO DC) COUPLING TRANSFORMERS

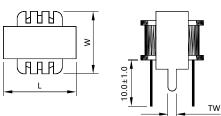
### FEATURES:

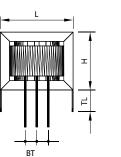
- Metric size
- Low cost - Dielectric strength-1000VAC (PRI-SEC-CORE)
- Resistance ±20%
- All impedances±10% (at 1kHz)
- Bulk packaging is standard
- Custom design available
- Telephony
- Audio coupling / isolating
- Alarm system

#### STANDARD SPECIFICATIONS:











ALL DIMENSIONS IN MM

Part No.	size 1 EI-14	size 2 El-16	size 3 El-19	size 4 EI-24
L	15.2	17.7	20.3	25.3
н	11.0	14.0	16.2	19.0
W	12.0	16.0	14.5	16.9
TW	2.0	2.2	2.2	2.6
TL	3.8	4.0	4.2	4.8
BT	2.5	2.8	3.0	4.5

Size 1: EI-14 series 0.75watts max. / TCW leads 0.4mm DIA.(0.0159)#26 AWG Size 2: EI-16 series 0.1watts max. / TCW leads 0.43mm DIA.(0.0179)#25 AWG Size 3: EI-19 series 0.2watts max. / TCW leads 0.4mm DIA.(0.0159)#25 AWG Size 4: EI-24 series 0.46watts max. / TCW leads 0.48mm DIA.(0.02)#24 AWG





Additional information: We reserve the right to make technical changes or modify the contents of this document without prior notice. SHARE Ltd. Does not accept any

responsibility what so ever for potential errors or possible lack of information in this document. We can offer that even custom-made

transformers will be covered by approvals from UL, CSA, KEMA, etc., but we will be happy to assist you in implementing them. New approvals may be required.

	<i>c</i> .		Impeda	ance(°C)	DC Resistance		
Part No.	Size	Description	Pri.	Sec.	Pri.	Sec.	
SHAT-201	1	Output	500 C.T.	8 C.T.	35	0.8	
SHAT-130	1	Coupling	600 C.T.	600 C.T.	45	40	
SHAT-202	1	Output	1K C.T.	8 C.T.	60	0.8	
SHAT-203	1	Coupling	10K C.T.	600 C.T.	450	100	
SHAT-204	1	Driver	10K C.T.	2K C.T.	500	200	
SHAT-301	2	Output	500 C.T.	8 C.T.	22	0.8	
SHAT-302	2	Interstage	500 C.T.	500 C.T.	30	28	
SHAT-303	2	Output	1.2K C.T.	8 C.T.	80	0.8	
SHAT-304	2	Output	48 C.T.	8 C.T.	2.5	0.5	
SHAT-305	2	Output	200 C.T.	8 C.T.	12	0.8	
SHAT-400	3	Output	200 C.T.	8 C.T.	12	0.8	
SHAT-401	3	Output	500 C.T.	8 C.T.	26	0.8	
SHAT-129	3	Coupling	600 C.T.	600 C.T.	65	55	
SHAT-402	3	Output	800 C.T.	8 C.T.	40	0.8	
SHAT-403	3	Output	1.2K C.T.	8 C.T.	80	0.8	
SHAT-404	3	Interstage	1.5K C.T.	500 C.T.	120	50	
SHAT-405	3	Coupling	10K C.T.	600 C.T.	600	100	
SHAT-406	3	Driver	10K C.T.	2K C.T.	600	155	
SHAT-500	4	Output	48 C.T.	8 C.T.	2.5	0.5	
SHAT-501	4	Output	120 C.T.	8 C.T.	7	0.7	
SHAT-502	4	Output	200 C.T.	8 C.T.	12	0.5	
SHAT-503	4	Output	500 C.T.	8 C.T.	18	0.7	
SHAT-504	4	Interstage	500 C.T.	500 C.T.	35	28	
SHAT-505	4	Driver	10K C.T.	2K C.T.	600	155	
SHAT-506	4	Output	1.2K C.T.	8 C.T.	75	0.8	
SHAT-507	4	Coupling	600 C.T.	600 C.T.	65	55	



Add: 4th Floor, Lie Sheng Building, Yu Yue Village , San Zao Town Zhuhai, Guangdong, China Tel: +86 756 7512727 Fax: +86 756 7512737 E-mail: share\_eu@secl.cc sales@secl.cc http://www.secl.cc

2 



# c()us .N. D(S) ( € 🏔

#### KEUR 🛞 💆 RoHS REACH

Additional information: We reserve the right to make technical changes or modify the contents of this document without prior notice. SHARE Ltd. Does not accept any responsibility what so ever for potential errors or possible lack of information in this document.

this document. We can offer that even custom-made transformers will be covered by approvals from UL, CSA, KEMA, etc., but we will be happy to assist you in implementing them. New approvals may be required.

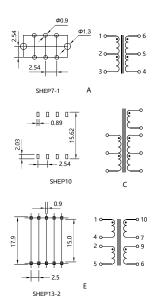
FEATURES:

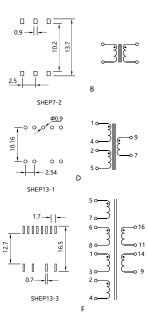
- Low inFATERwind capacitance
- Low total harmonic distortion(THD)
- Compact size and Surface-mounted
- Designed to meet UL, CSA, VDE, BABT safety standard
- Tape and reel is standard
- Bulk packaging available for all quantities
- Custom design available
- Tolerance: 5% is standard,
- Tighter tolerance available
- Modem

73

- Fax machine, Hub
- ISDN, ADSL, HDSL, PABX
- Other telecommunication facilities etc
- Switching power supplies
- AC-DC, DC-DC converters

## **SHEP SERIES TELECOM TRANSFORMERS**



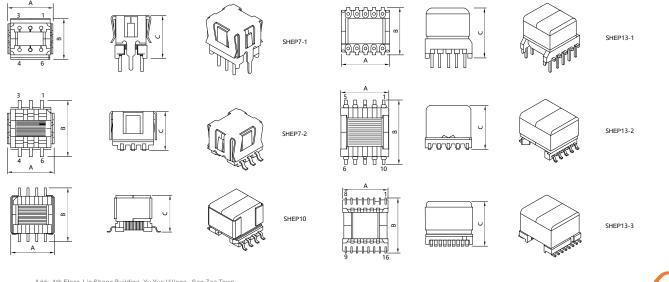


#### STANDARD SPECIFICATIONS:

Part No.	Inductance (10kHz/0.1V Typ)	Cs (max)	Turn Ratio	DCR(Ωmax)	THD (max)	Hi-pot (Pri-Sec)	Schematio
SHEP7-1	2.0mH min (1-3)	27pF (pri-sec)	1.66:1(1-3:6-4)	0.8:0.7(1-3:6-4)		1250VAC	A
SHEP7-2	530 μH±6% (6-4)	27pF (pri-sec)	1:1(1-3:6-4)	2.1:2.1(1-3:6-4)	-54dB	1250VAC	В
SHEP10	1.75mH min (8-2)	100pF (pri-sec)	1:0.653:0.184 (8-2:6-7:3-5)	0.9:0.58:0.09 (8-2:6-7:3-5)		500VDC	С
SHEP13-1	2.0mH±10% (1-5 tie 2, 4)		4 : 1 (1-5:9-7 tie 2,4)	1.25:1.25:1.0 (1-4:2-5:9-7)	-72dB	2050VAC	D
SHEP13-2	410 μH±6% (1-5 tie 2, 4)		2 : 1 (1-5:10-6 tie 2+4,7+9)	0.48:0.23 (1-4:10-7)	-72dB	1875VAC	E
SHEP13-3	400 μH ±6% (16-9 tie 11,14)	21pF (pri-sec)	4.25 : 1 (16-9:5-8 tie 11+14,7+6)	0.49:0.28:0.96 (14-9:5-7:1-3)	-68dB	1875VAC	F

	ALL DIMENSIONS IN MM					
Part No.	SHEP7-1	SHEP7-2	SHEP10	SHEP13-1	SHEP13-2	SHEP13-3
А	10.5max	13.5max	24.4max	14.2max	13.6max	14.0max
В	10.5max	13.5max	23.5max	14.2max	17.9max	16.4max
С	11.0max	11.5max	11.6max	13.0max	12.4max	12.6max

**SHARE ELECTRONICS** 



Add: 4th Floor, Lie Sheng Building, Yu Yue Village , San Zao Town Zhuhai, Guangdong, China Tel: +86 756 751272 7 Fax: +86 756 7512737 E-mail: share\_eu@secl.cc sales@secl.cc http://www.secl.cc

3

# **SHEFD & ER SERIES SURFACE MOUNT TELECOM TRANSFORMERS**



KEUR 🛞 🙎 RoHS REACH

Additional information: We reserve the right to make technical changes or modify the contents of this document without prior notice. SHARE Ltd. Does not accept any responsibility what so ever for potential errors or possible lack of information in

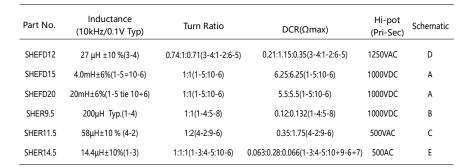
this document. We can offer that even custom-made

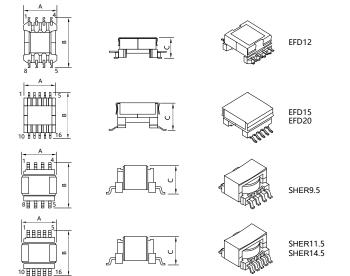
transformers will be covered by approvals from UL, CSA, KEMA, etc., but we will be happy to assist you in implementing them. New approvals may be required.

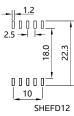
### STANDARD SPECIFICATIONS:

### FEATURES:

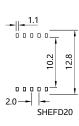
- High inductance.
- Low leakage inductance
- Low interwind capacitance
- Compact size and Surface-mounted
- Designed to meet UL, CSA, VDE, BABT safety standard
- Tape and reel is standard
- Bulk packaging available for all quantities
- Custom design available
- Tolerance: 5% is standard,
- Tighter tolerance available
- SMD EFD 25/30 available
- Modem
- Fax machine, Hub
- ISDN, ADSL, HDSL, PABX
- Other telecommunication facilities etc
- Switching power supplies
- AC-DC, DC-DC converters













А

<u>)</u>

В

5

-o 10

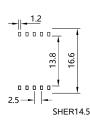
06

-05 6



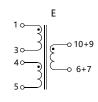


2.0 SHER11.5



3

D



74

				ALL DIMENSIONS IN MM				
Part No.	SHEFD12	SHEFD15	SHEFD20	SHER9.5	SHER11.5	SHER14.5		
А	14.0max	16.5max	22.0max	10.5max	12.2max	15.2max		
В	21.5max	22.3max	26.0max	12.1max	12.7max	16.5max		
С	7.4max	8.6max	11.4max	6.2max	6.5max	7.2max		

**SHARE ELECTRONICS** 

Add: 4th Floor, Lie Sheng Building, Yu Yue Village , San Zao Town Zhuhai, Guangdong, China Tol: +86 756 7512727 Fax: +86 756 7512737 E-mail: share\_eu@secl.cc sales@secl.cc http://www.secl.cc

http://www.secl.cc



# SHTP6012 SHTM5001 SHTM5002 SERIES **TELECOM TRANSFORMERS & POWER TRANSFORMERS**





Additional information: We reserve the right to make technical changes or modify the contents of this document without prior notice. SHARE Ltd. Does not accept any responsibility what so ever for potential errors or possible lack of information in

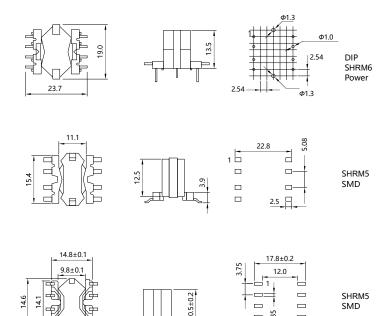
this document. We can offer that even custom-made transformers will be covered by approvals from UL, CSA, KEMA, etc., but we will be happy to assist you in implementing them New approvals may be required.

### STANDARD SPECIFICATIONS:

4

5

Part No.	N1 Inductance (1kHz/0.1V Typ)	Turn Ratio	N1 DCR(Ωmax)	Hi-pot (Pri-Sec)	Schematic
SHTP 6012	3.6mH min	N1:N2=1:2.5	4.5	1250V	1
SHTM 5001	2.5mH min	N1:N2:N3=1:1:3	6.5	1250V	2
SHTM 5002	1H min	N1:N2:N3:N4=1:1:1:1	30.0	1250V	3



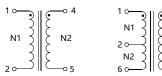
I.0X0.35

SMD



### FEATURES:

- Low inFATERwind capacitance
- Low total harmonic distortion(THD)
- Compact size and Surface-mounted
- Designed to meet UL, CSA, VDE, BABT safety standard
- Tape and reel is standard
- Bulk packaging available for all quantities
- Custom design available
- Tolerance: 5% is standard,
- Tighter tolerance available
- RM 5, 6, SMD available
- RM 6, 8, 10, 12, 14 Power available
- Modem
- Fax machine, Hub
- ISDN, ADSL, HDSL, PABX
- Other telecommunication facilities etc
- Switching power supplies
- AC-DC, DC-DC converters
- Soldering temperature: 260°C for 4 ± 1 seconds
- Operating temperature: 0°C to 70°C
- Storage Temperature: -25°C to 85°C
- Different package available per special reques



Schematic 1

Schematic 2

-03

N3

0 5



ALL DIMENSIONS IN MM

**SHARE ELECTRONICS** 



Add: 4th Floor, Lie Sheng Building, Yu Yue Village , San Zao Town Zhuhai, Guangdong, China Tel: +86 756 7512727 Fax: +86 756 7512737 E-mail: share\_eu@secl.cc sales@secl.cc http://www.secl.cc